

A NEW FUTURE FOR ENGLISH LEARNERS

LATINO POLICY FORUM

AUGUST 5, 2016, CHICAGO ILLINOIS

LIBI GIL, ASSISTANT DEPUTY SECRETARY/DIRECTOR OFFICE OF ENGLISH LANGUAGE ACQUISITION(OELA)

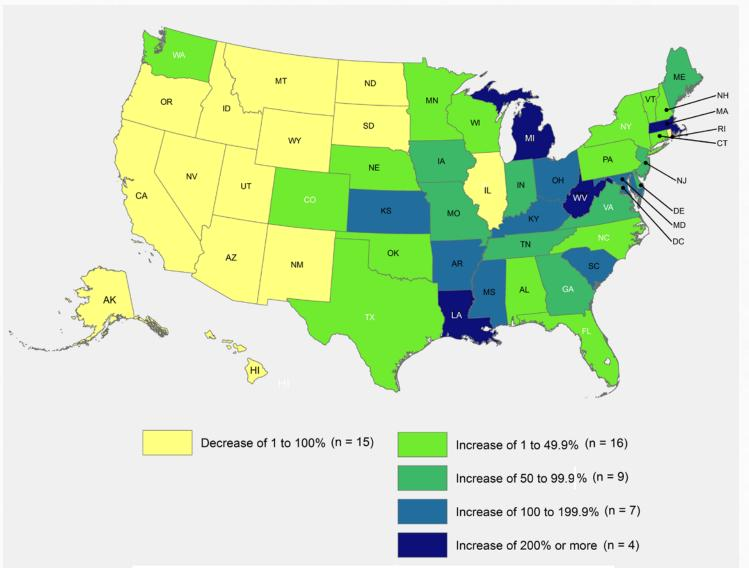
OVERVIEW

- ENGLISH LEARNER TRENDS
 - NAEP PERFORMANCE
 - HIGH SCHOOL GRADUATION

- MOVING FORWARD
 - ESSA AND ENGLISH LEARNERS
 - THOUGHTS & SUGGESTIONS



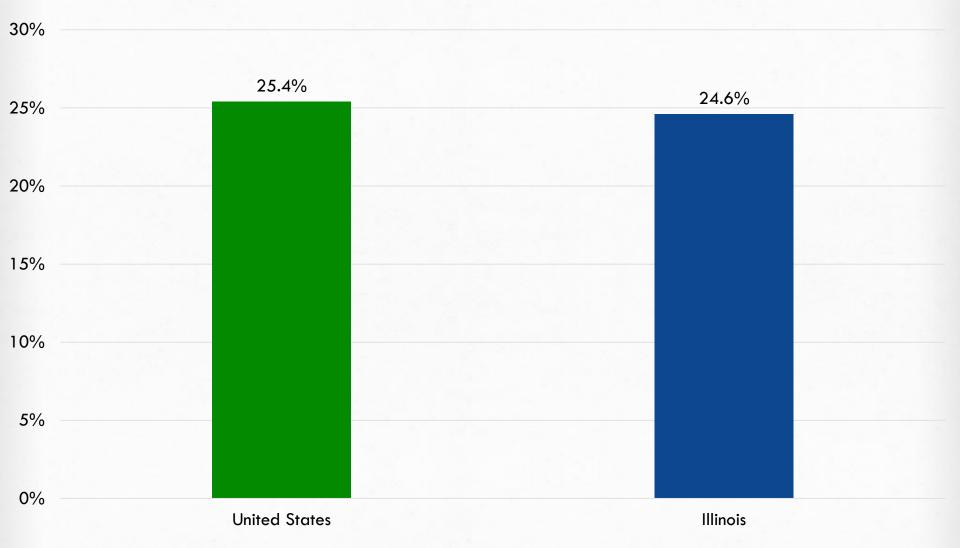
PERCENTAGE CHANGE IN NUMBER OF ELs, BY STATE: SYs 2004-05 TO 2013-14



Sources: U.S. Department of Education, 2008-10 Biennial Report to Congress and Consolidated State Performance Reports, SYs 2010-11 and 2013-14.

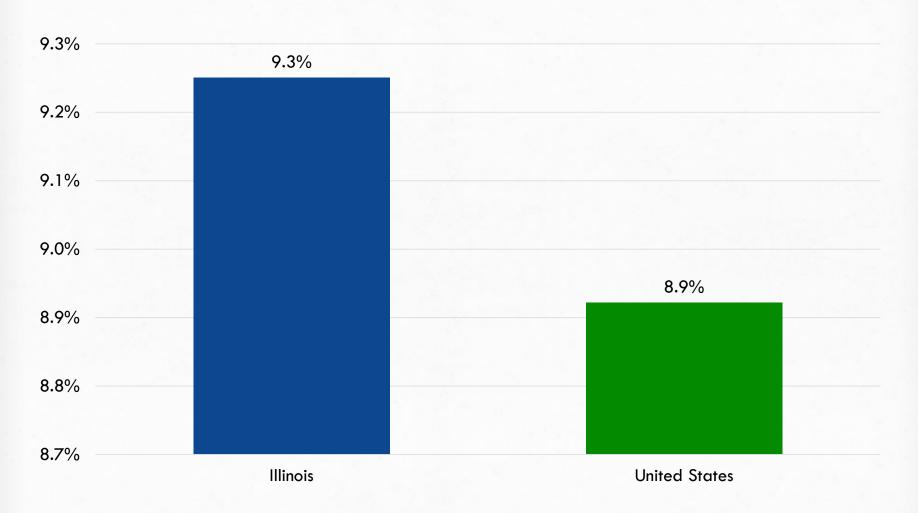


PERCENTAGE OF STUDENTS WHO ARE HISPANIC IN THE UNITED STATES AND ILLINOIS: SY 2013-14



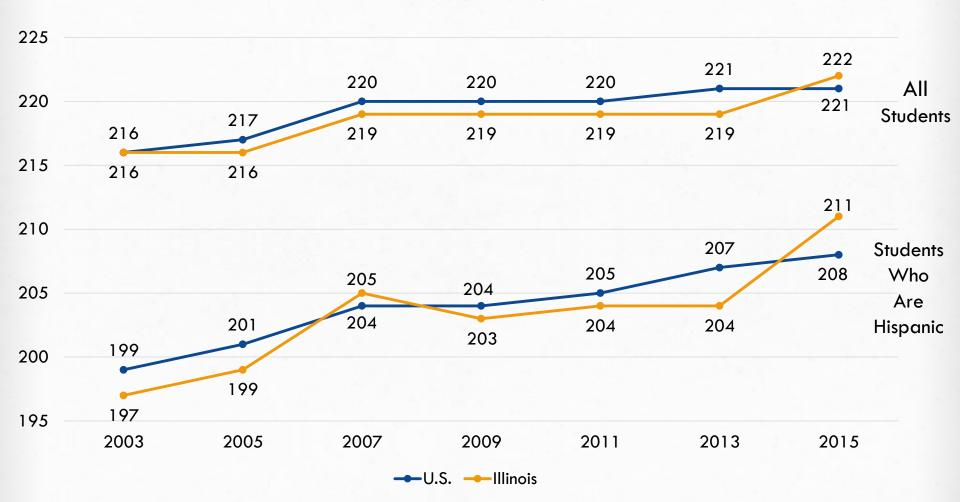
Source: Common Core of Data, Tabulated from Elementary/Secondary Information System, 11/10/2015. Generated July 22, 2016 from http://nces.ed.gov/ccd/elsi/

PERCENT OF EL STUDENTS IN THE UNITED STATES AND ILLINOIS: SY 2013-14



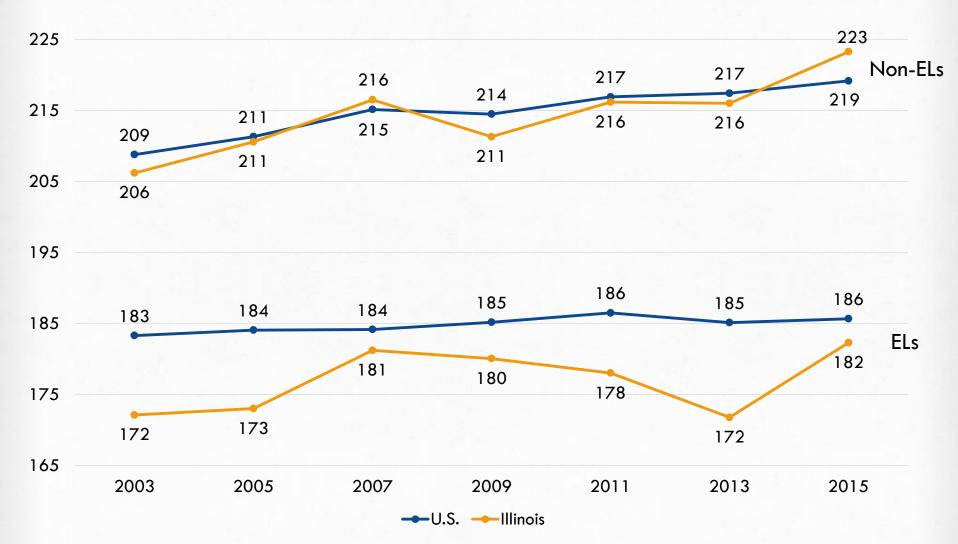
Source: Common Core of Data, Tabulated from Elementary/Secondary Information System, 11/10/2015. Generated July 22, 2016 from http://nces.ed.gov/ccd/elsi/

GRADE 4 NAEP READING SCORES FOR ALL STUDENTS AND STUDENTS WHO ARE HISPANIC IN THE UNITED STATES AND ILLINOIS: 2003-2015



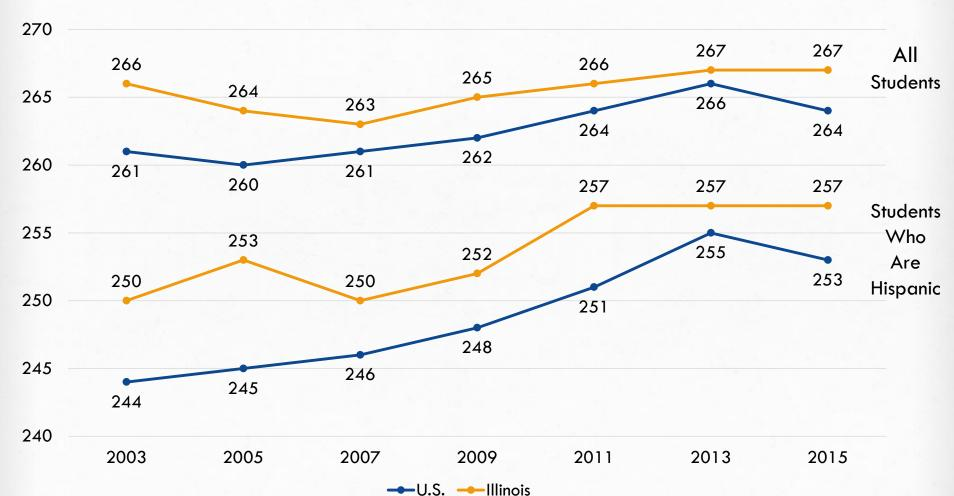
Source: U.S. Department of Education, Institute of Education Sciences, National Center for Education Statistics, National Assessment of Educational Progress (NAEP), 2003, 2005, 2007, 2009, 2011, 2013 and 2015 Mathematics Assessments.

GRADE 4 NAEP READING SCORES FOR NON-ELS AND ELS WHO ARE HISPANIC FOR THE UNITED STATES AND ILLINOIS: 2003-2015



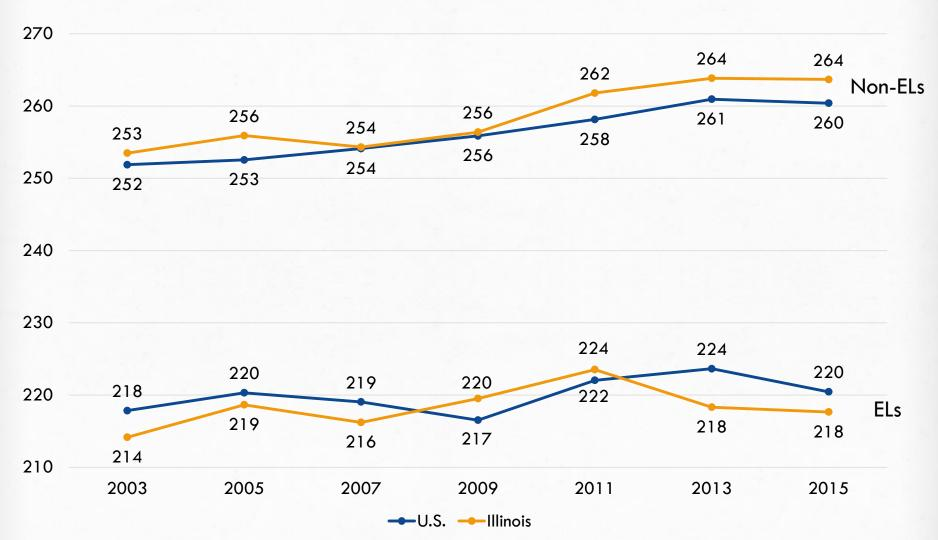
Source: U.S. Department of Education, Institute of Education Sciences, National Center for Education Statistics, National Assessment of Educational Progress (NAEP), 2003, 2005, 2007, 2009, 2011, 2013 and 2015 Mathematics Assessments.

GRADE 8 NAEP READING SCORES FOR ALL STUDENTS AND STUDENTS WHO ARE HISPANIC IN THE UNITED STATES AND ILLINOIS: 2003-2015



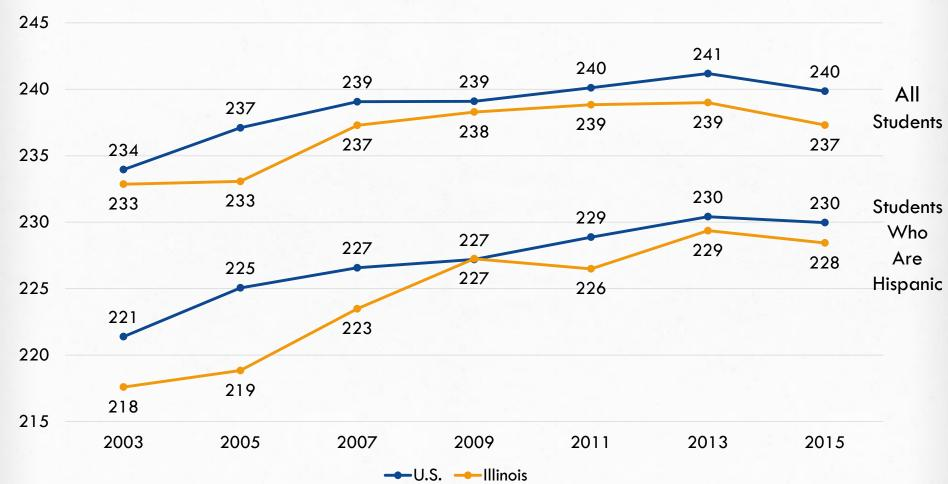
Source: U.S. Department of Education, Institute of Education Sciences, National Center for Education Statistics, National Assessment of Educational Progress (NAEP), 2003, 2005, 2007, 2009, 2011, 2013 and 2015 Reading Assessments.

GRADE 8 NAEP READING SCORES FOR NON-ELS AND ELS WHO ARE HISPANIC IN THE UNITED STATES AND ILLINOIS: 2003-2015



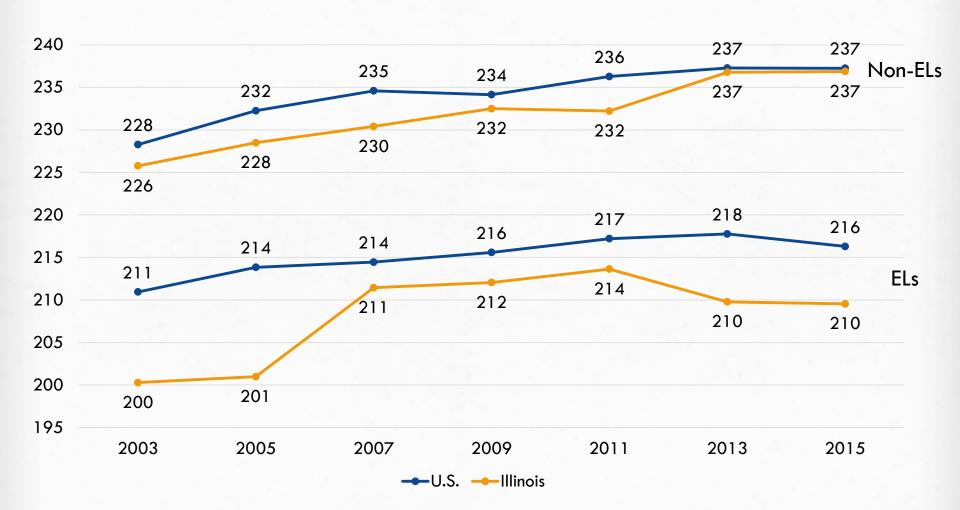
Source: U.S. Department of Education, Institute of Education Sciences, National Center for Education Statistics, National Assessment of Educational Progress (NAEP), 2003, 2005, 2007, 2009, 2011, 2013 and 2015 Reading Assessments.

GRADE 4 NAEP MATHEMATICS SCORES FOR ALL STUDENTS AND STUDENTS WHO ARE HISPANIC IN THE UNITED STATES AND ILLINOIS: 2003-2015



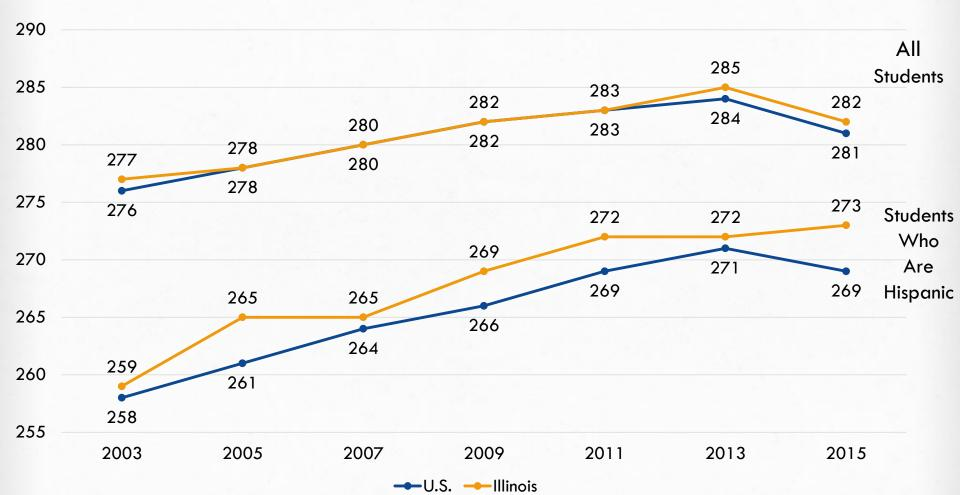
Source: U.S. Department of Education, Institute of Education Sciences, National Center for Education Statistics, National Assessment of Educational Progress (NAEP), 2003, 2005, 2007, 2009, 2011, 2013 and 2015 Mathematics Assessments.

GRADE 4 NAEP MATHEMATICS SCORES FOR NON-ELS AND ELS WHO ARE HISPANIC IN THE UNITED STATES AND ILLINOIS: 2003-2015



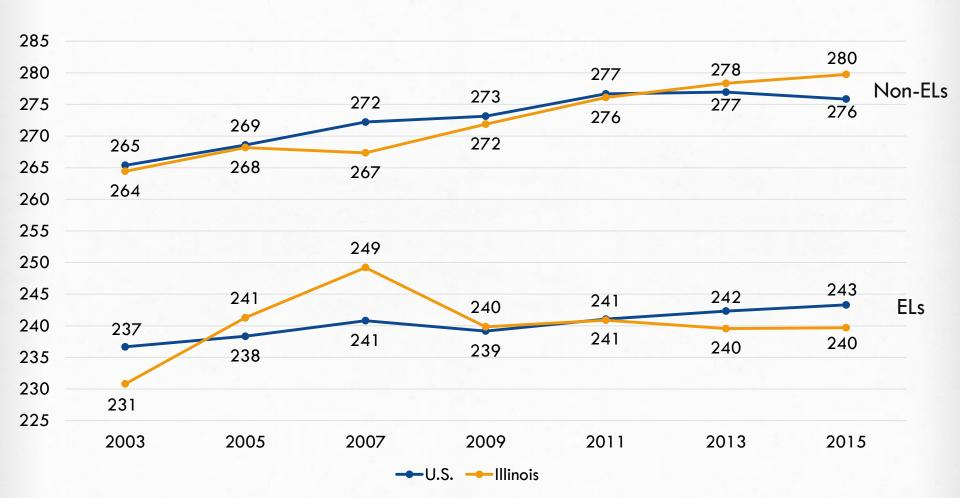
Source: U.S. Department of Education, Institute of Education Sciences, National Center for Education Statistics, National Assessment of Educational Progress (NAEP), 2003, 2005, 2007, 2009, 2011, 2013 and 2015 Mathematics Assessments.

GRADE 8 NAEP MATHEMATICS SCORES FOR ALL STUDENTS AND STUDENTS WHO ARE HISPANIC IN THE UNITED STATES AND ILLINOIS: 2003-2015



Source: U.S. Department of Education, Institute of Education Sciences, National Center for Education Statistics, National Assessment of Educational Progress (NAEP), 2003, 2005, 2007, 2009, 2011, 2013 and 2015 Mathematics Assessments.

GRADE 8 NAEP MATHEMATICS SCORES FOR NON-ELS AND ELS WHO ARE HISPANIC IN THE UNITED STATES AND ILLINOIS: 2003-2015



Source: U.S. Department of Education, Institute of Education Sciences, National Center for Education Statistics, National Assessment of Educational Progress (NAEP), 2003, 2005, 2007, 2009, 2011, 2013 and 2015 Mathematics Assessments.

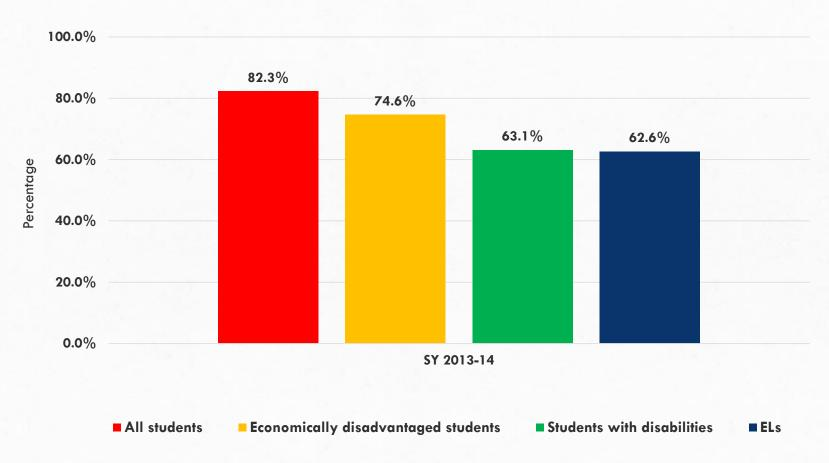
NATIONAL HIGH SCHOOL GRADUATION RATES BY RACIAL/ETHNIC CATEGORY: SY 2013-14



Source: EDFacts/Consolidated State Performance Report, SYs 2010-11, 2011-12, 2012-13, and 2013-14. Retrieved from http://www2.ed.gov/admins/lead/account/consolidated/index.html



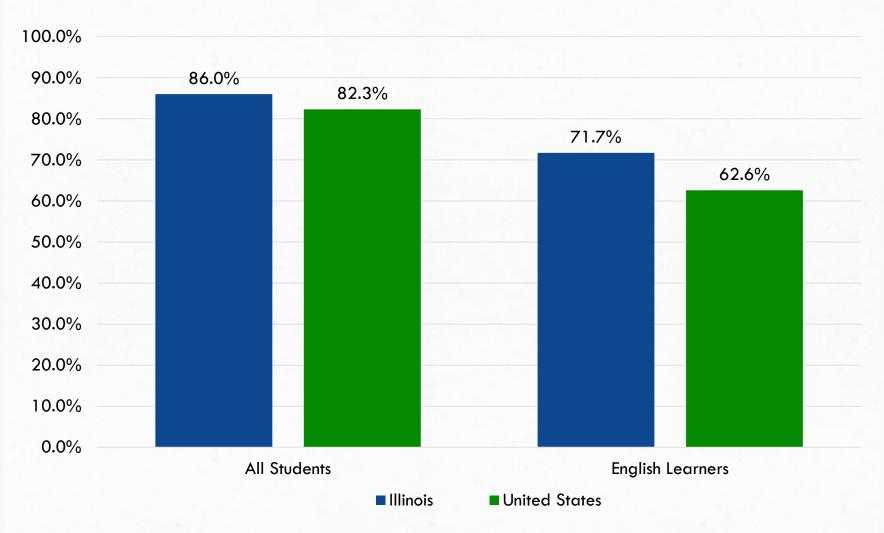
NATIONAL HIGH SCHOOL GRADUATION RATES BY STUDENT GROUP: SY 2013-14



Source: EDFacts/Consolidated State Performance Report, SYs 2010-11, 2011-12, 2012-13, and 2013-14. Retrieved from http://www2.ed.gov/admins/lead/account/consolidated/index.html



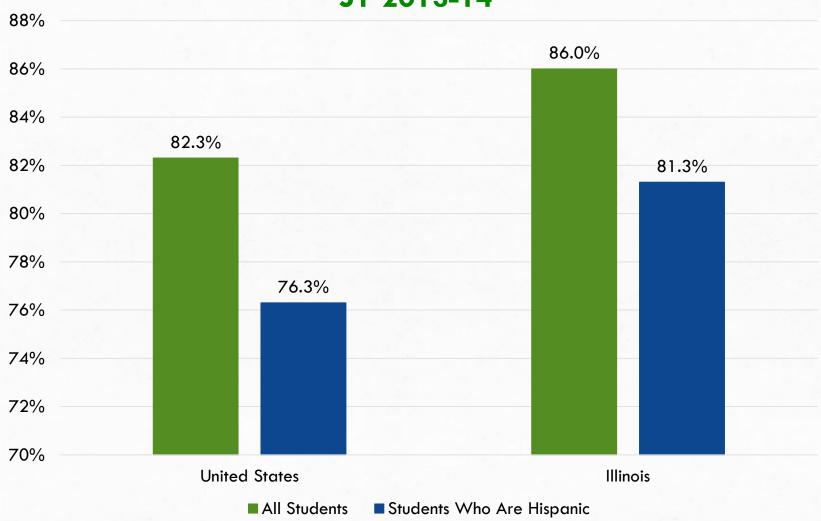
HIGH SCHOOL GRADUATION RATES IN ILLINOIS AND THE UNITED STATES: SY 2013-14



Source: EDFacts/Consolidated State Performance Report, 2013-14: http://www2.ed.gov/admins/lead/account/consolidated/index.html



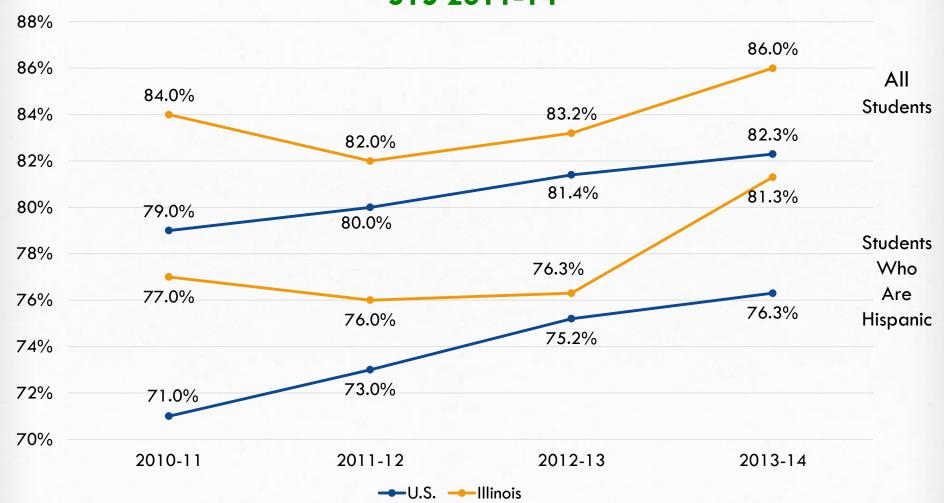
HIGH SCHOOL GRADUATION RATES FOR ALL STUDENTS AND STUDENTS WHO ARE HISPANIC IN THE UNITED STATES AND ILLINOIS: SY 2013-14



Source: EDFacts/Consolidated State Performance Report, 2013-14: http://www2.ed.gov/admins/lead/account/consolidated/index.html



HIGH SCHOOL GRADUATION RATES FOR ALL STUDENTS AND STUDENTS WHO ARE HISPANIC IN THE UNITED STATES AND ILLINOIS: SYS 2011-14



Source: EDFacts/Consolidated State Performance Report, 2011-10, 2011-12, 2012-13, and 2013-14: http://www2.ed.gov/admins/lead/account/consolidated/index.html





ESSA IMPLICATIONS FOR ENGLISH LEARNERS

- "English learners" replaces "LEP"
- Reauthorizes Title III: Language Instruction for English Learners and Immigrant Students
 - Requires that states establish and implement standardized statewide entry and exit procedures for Els
- Requires State-determined accountability systems <u>under Title I</u> to include goals and interim targets for English language proficiency (ELP) for ELs



- ELP accountability for ELs has been moved from Title III to Title I
- Allows states to include former ELs in the EL subgroup for academic content accountability up to four years after they have been reclassified
- Requires Title I LEAs to conduct outreach, including regular meetings for parents of ELs



Adds subgroup reporting requirements for Title III LEAs:

- -ELs with disabilities
- -Long-term ELs (i.e. ELs who have not achieved proficiency after 5 years of being initially classified as an EL)

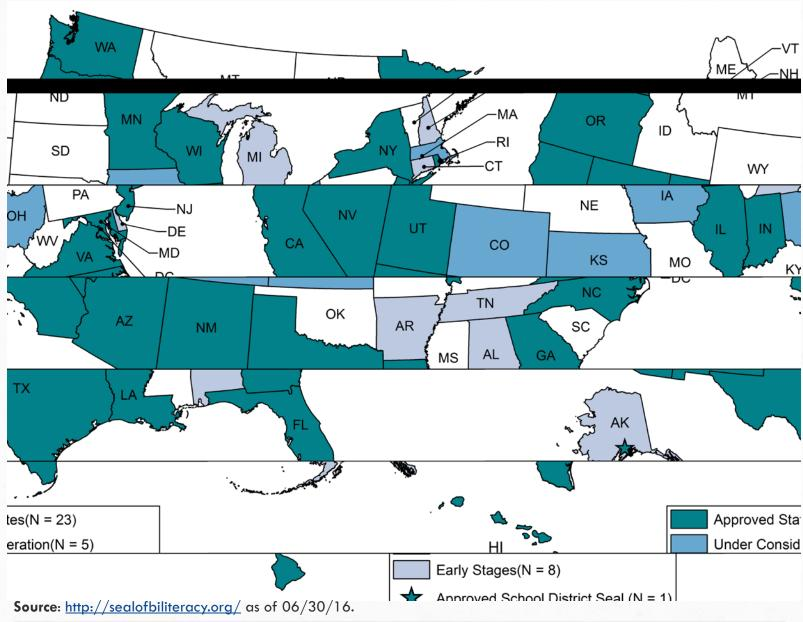


Requires each Title I State plan to identify the languages other than English that are present to a "significant extent" and indicate the languages for which annual student assessments are not available and are needed

 Expands the uses of funds under the competitive grant program in Title I, Part B to include developing or improving ELP assessments or assessments in languages other than English

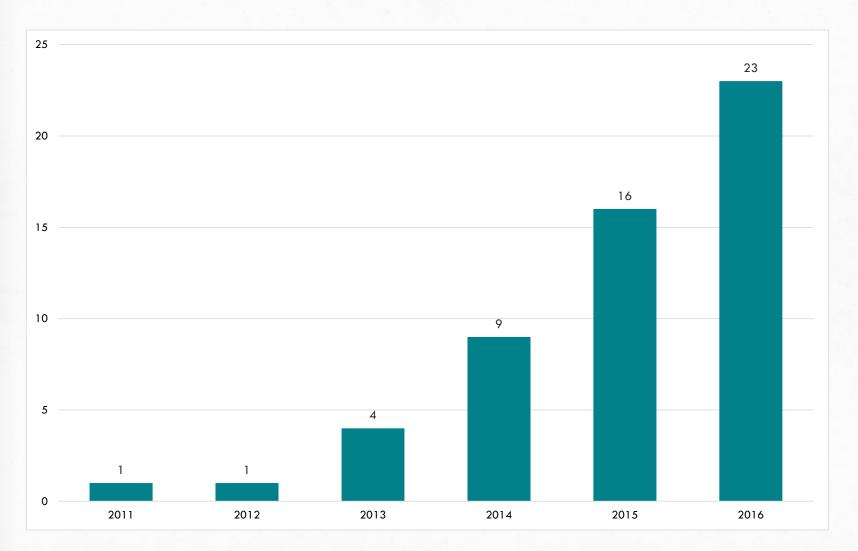


STATES OFFERING SEAL OF BILITERACY





TOTAL NUMBER OF STATES THAT APPROVED THE SEAL OF BILITERACY, BY YEAR



Source: http://sealofbiliteracy.org/ as of 06/30/16.



STATES OFFERING SEALS OF BILITERACY

Approved State Seals				
• Arizona		Louisiana	Oregon	
 California 	•	 Maryland 	 Rhode Island 	
 District of 	Columbia	Minnesota	• Texas	
• Florida		• Nevada	• Utah	
Georgia		New Jersey	Virginia	
• Hawaii		New Mexico	 Washington 	
Illinois		New York	 Wisconsin 	
• Indiana	•	North Carolina		

Approved School District Seal*	Under Consideration	Early Stages
 Anchorage School District (AK) 	ColoradolowaKansasMassachusettsOhio	 Alabama Alaska Arkansas Connecticut Delaware Michigan New Hampshire Tennessee

^{*}Seal of Biliteracy approved by School District but not fully approved by the state. **Source**: http://sealofbiliteracy.org/ as of 06/30/16.



Every Student Succeeds Act (ESSA)..."it creates the opportunity to reclaim the goal of a well-rounded education for all students: an education that not only includes strong numeracy and literacy but access to science, social studies, the arts, physical education and health, and the opportunity to learn a second or third language".

"The challenge for us, is will we act, will we take the actions necessary to become who we ought to be. Let us act with urgency on behalf of the civil rights of our children, let us ensure that school is a pathway to opportunity".

John B. King Jr. U.S. Secretary of Education



THOUGHTS AND SUGGESTIONS?









U.S. DEPARTMENT OF EDUCATION